

## **RDC-1X2-2C**

Dimensions w/ intake(s): 36D" x 45W" x 167H"

Base Weight: 2,433 lbs.

Includes base collector & HLL containment

**CFM:** 4,000 **HP:** 10

Full Load Amps @ 480 V: 14 FLA

Static Pressure: 10 in. wg

Filter Cartridges: (2) PL-14D52-A15-SF21 Comparable Filter Media: 930 sq. ft.

## **Equipment Video Link**

Controls: ePro 7" touchscreen for ease of use.



**Heavy Duty Construction:** Fully welded 7 & 11 gauge steel



Pulsing System: 16 SCFM



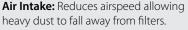
Filter Design: Included as standard to improve filter life and reduce energy consumption



**Blower/Motor Combination:** Designed for energy efficiency

## **SafeSensor Particulate Monitor:**

Detects leaks past the filters





- · SAP: Metal mesh/baffle intake -
- Standard
- Ducted Intake: Optional

Warranty: 15 years on the cabinet; 5 years on components (See warranty document for details)



Fire Suppression (optional): FM-200, CO<sub>2</sub>, water

**Vortex Plenum:** With adjustable nozzles



After Filters (optional): HEPA\* or

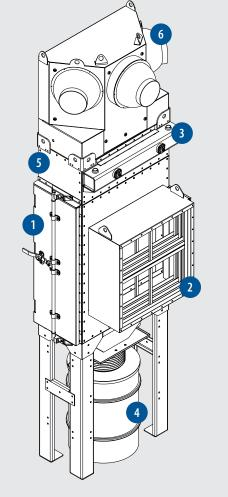
active carbon **Containment:** Various containment

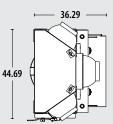
options including a dust tray, HSL, HLL ICE Package (optional): Air conditioning

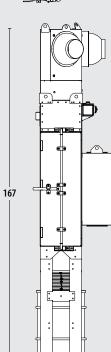
coil and condenser package

\*HEPA filters option reduces airflow down to 2,600 CFM

## **Specifications**







- 1 Filter Cabinet Assembly
- 2 Air Intake
- 3 Advanced Pulsing System
- Dust Containment Options (HLL Shown)
- SafeSensor Particulate Monitor
- 6 Vortex Top Plenum: Exhaust Plenum with Adjustable Louvers